
Printable Writing Paper

This freebie is for subscribers ONLY. Please encourage others to subscribe to my newsletter to get a copy for themselves. You <u>do not</u> have permission to share this PDF with others. Thank you for your honesty!



www.thisreadingmama.com

Contents:

- p. 2 Portrait Paper for loose paper writing (half and full)
- p. II Landscape Paper for loose paper writing (half and full)
- p. 21 Portrait Paper with space for stapling (half and full)
- p. 30 Landscape Paper with space for stapling (half and full)

Clip art & Fonts by:






Terms of Use: This printable pack was created for you to use at home with your child(ren) or with multiple learners in a single classroom/tutoring setting. Please do not sell, host, reproduce, giveaway, or store on any other site (including a blog, Facebook, 4Shared, Dropbox, Amazon Inspire, etc.). Thank you!


Portrait Poper (loose paper)


This version works best if learners are writing on loose paper.


paper. See p. 21 of this download if you want to use these pages for learners to create books.





www.thisreadingmama.com












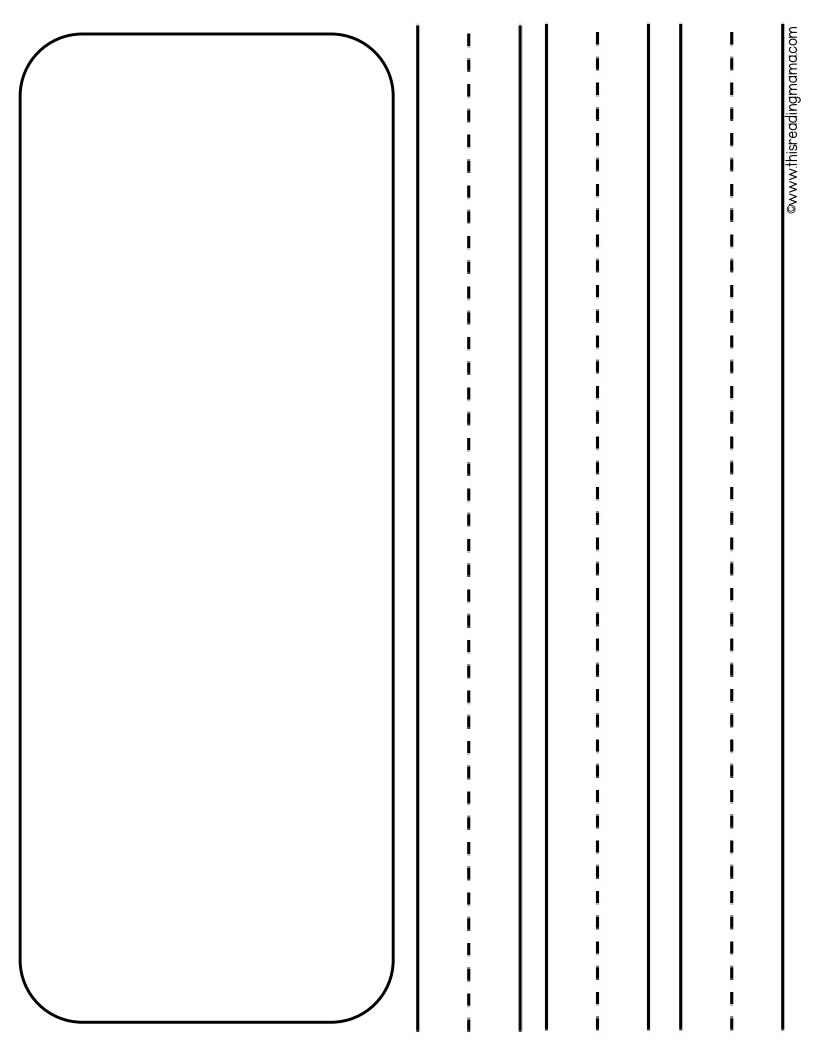












Landscape Paper (loose paper)


















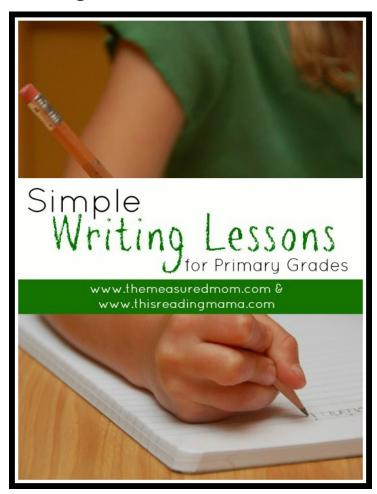


You'll LOVE

our two writing series:

Preschool & Kindergarten
Wrifing Jessons

a 10-part series
This Reading Mama & The Measured Mom



Click on links:

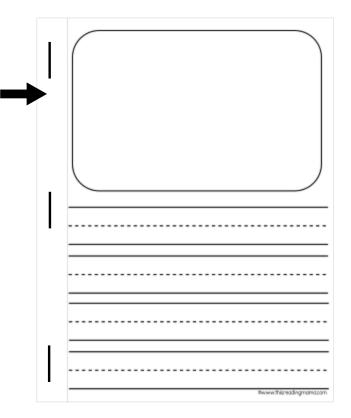
- 1. Preschool & Kindergarten Writing Lessons
- 2. Simple Writing Lessons for Primary Grades
- 3. Find ALL our writing activities & printables:

https://thisreadingmama.com/writing-with-kids/


www.thisreadingmama.com


Portrait Paper Paper (with space for stapling)


This area allows you to have a space for students to staple the pages together to create a book.
Otherwise, learners might write too far to the left, and stapling pages together could cover up their writing.





www.thisreadingmama.com











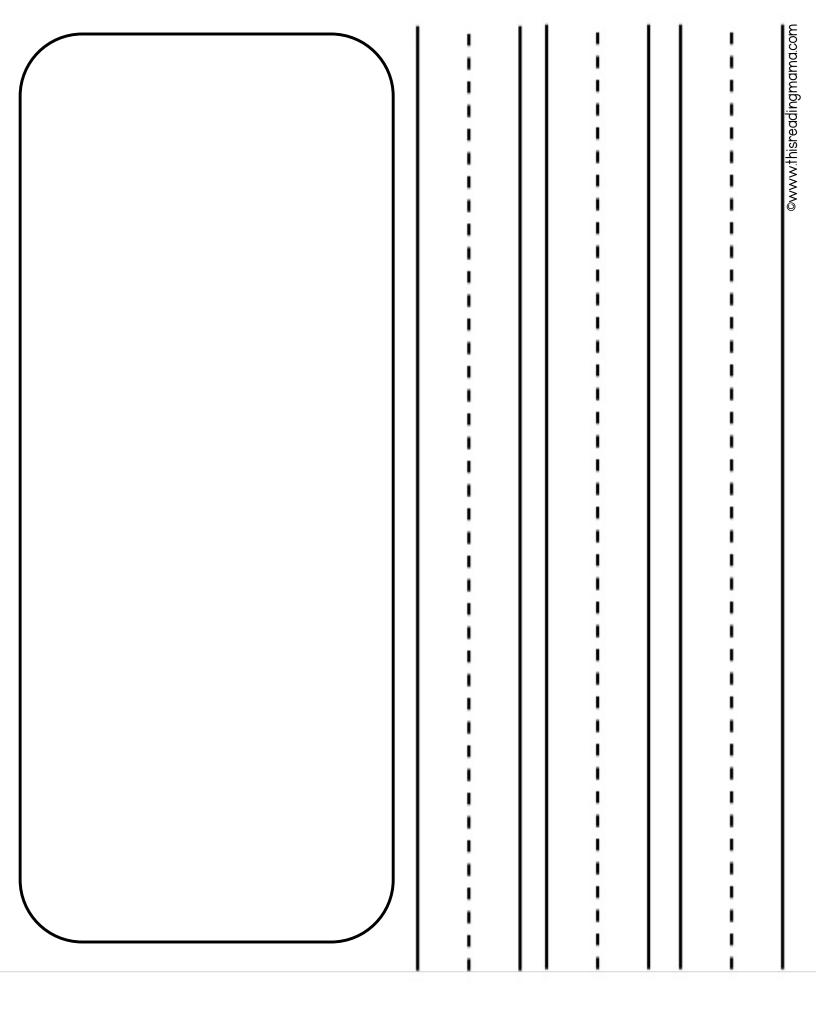





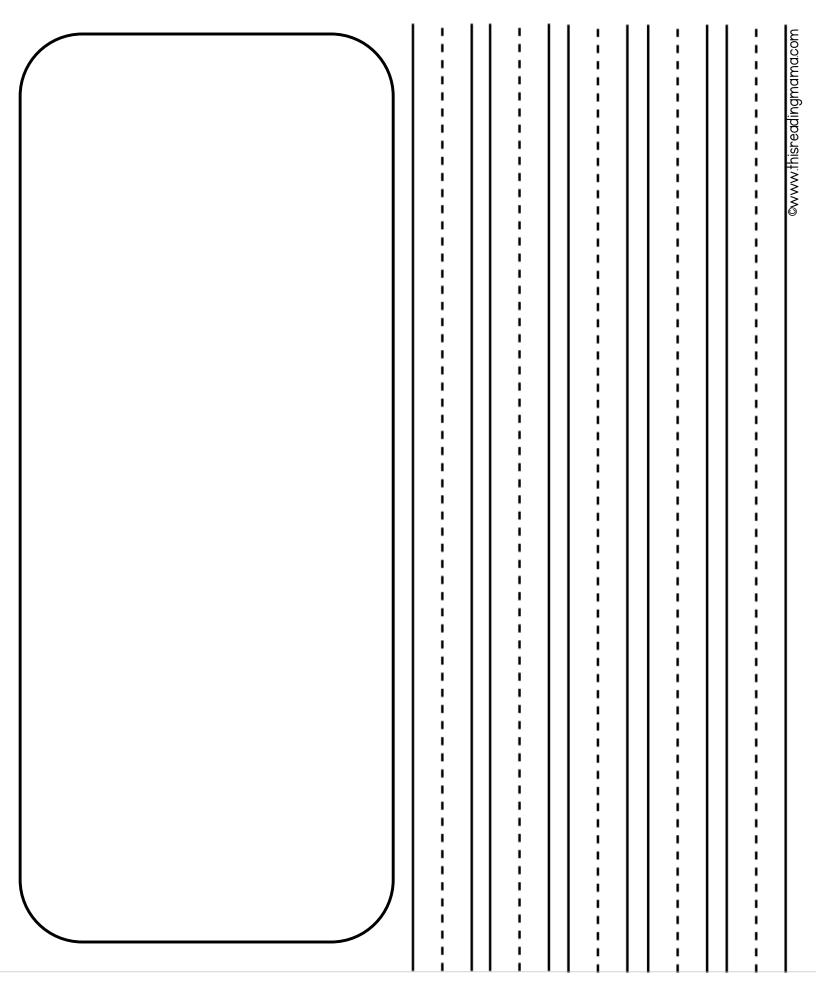






Landscape Paper (with space for stapling)

















	i	i			, ,	
						©www.thisreadingmama.com